EVs in the Fleet Sector

Jay Parmar, Director of Policy and Membership – BVRLA



Who we are and what we do





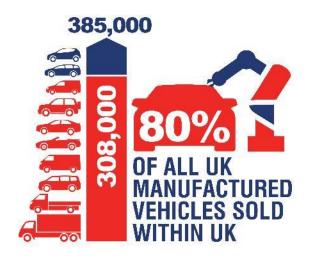


IN TAX GENERATED. ENOUGH TO PAY FOR



73,000

DOCTORS





Representing rental, leasing and car clubs



























 Cars, vans and trucks by the minute, hour, day, week or year...



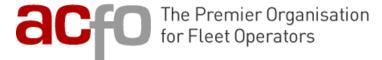
Greater Collaboration

HM Treasury

















Commission

















Association of British Insurers

₩RMI





Nottingham



















members are responsible for almost 5 million vehicles on UK roads

1-in-8 cars



1-in-5 vans



1-in-5 trucks



Jan 2018

In 2007:

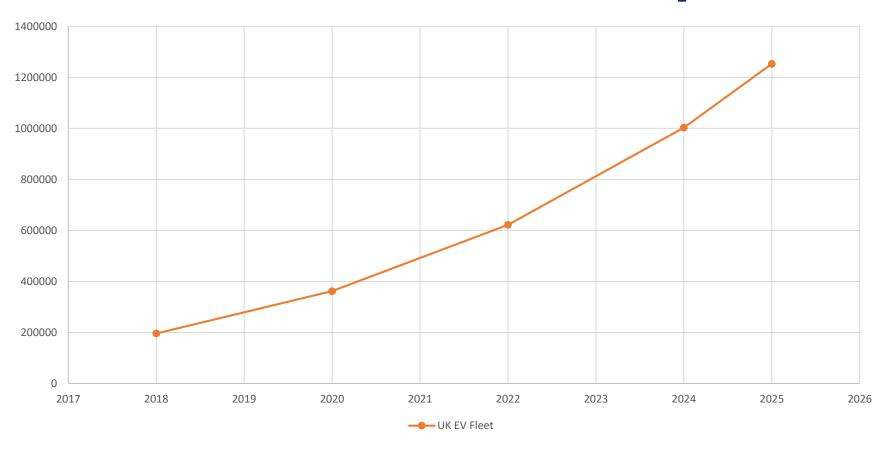
1 in 14 cars

1 in 10 vans

1 in 3 HGVs



Road to Zero This can be a reality



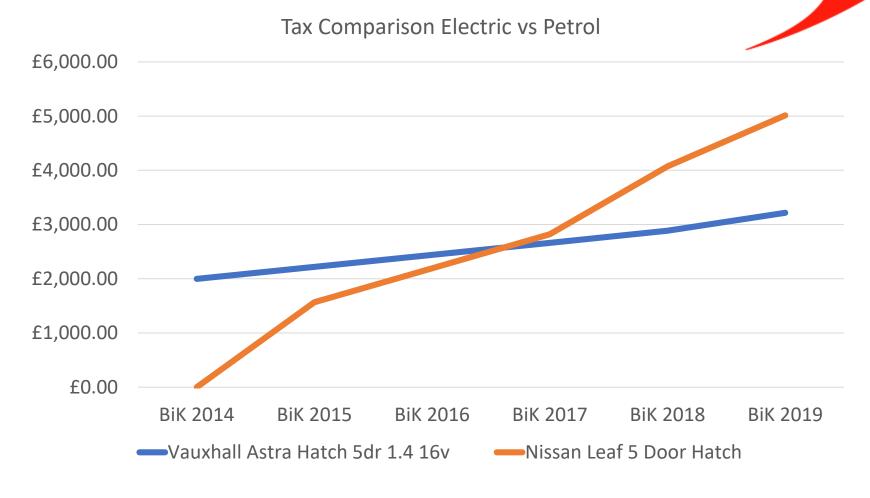


1 in 3 plug-in cars is operated by our members

Company Car Tax

Vauxhall Astra – Petrol CO₂ emissions – 129g/km P11D Value – £11,095

Nissan Leaf – Electric CO₂ emissions – 0g/km P11D Value – £31,335





BVRLA members: part of the solution

- Ownership is dead Usership is growing
- Access to affordable EVs
- Accelerate adoption of EVs
- Deliver a managed transition from fossil fuels





FLEET	AVERAGE AGE (YEARS)	AVERAGE CO ₂ (G/KM)	CLEAN AIR ZONE COMPLIANT
RENTAL CAR	> 0.6	118	> 95%*
CAR CLUBS	1.0	> 99	100%
SALARY SACRIFICE	1.3	103	86%*
LEASE CAR	> 1.7	> 113	> 73%*
UK CAR FLEET	> 8.0	> 147	58%

What we are asking of policymakers?



Bring forward **plug-in company car tax incentives** now and not in 2020



Provide a **five-year commitment** on plug-in vehicle incentives



Offer more infrastructure support for businesses looking to deploy large plug-in fleets





A Fleet Operator's view...





The UK's Largest Vehicle Fleet







41,756 LCVs

6,005 LGVs & Trailers

1,582 Cars
3,000 Salary
Sacrifice

Supported by









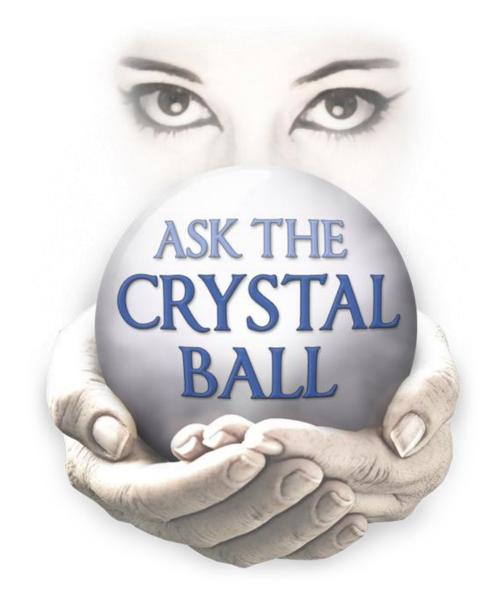
Fleet Challenges – Royal Mail

Operationally

- Universal Service Obligation (USO)
- Nationwide coverage
- Ageing fleet:
 - LCVs: 9 year depreciation
 - HGVs: 10 year depreciation
- Large hubs in cities delivering out to urban areas
- Infrastructure, buildings and space
- Residual values declining and costs increasing



Commercial Fleet Challenges – Industry





Commercial Fleet Challenges – Industry

- Inconsistency in dates they keep moving!
- Inconsistency in permissible vehicle types Euro VI, CNG?
- No alternative for HGV, no approved retro-fit, not enough Euro VI available to meet demand - Fleets are being penalised when they have no mechanism to change.
- Technology availability Not enough now, so when....
- Fiscal help nearly all grants are geared for home user, driver and public services (taxis), with conditions that often render a corporate ineligible
- Inconsistent vehicle charging infrastructure



Help!

1 charging mechanism and infrastructure – ATM machine

1 national billing / payment mechanism and infrastructure

Corporate allowances

Zero VAT rate on new charging posts / infrastructure

National standard on permissible vehicle types – Euro VI, CNG, retro-fit?

Please don't keep moving the goalposts!





Royal Mail